





The ROCKPORT

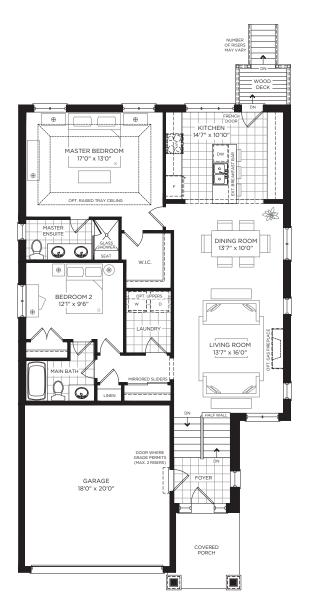
Elevation A 2048 Sq. Ft. Elevation B 2048 Sq. Ft.

Includes 663 sq. ft. of finished basement area

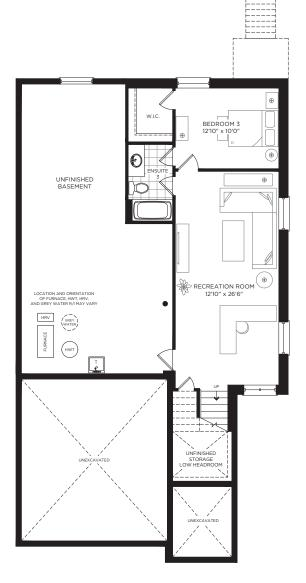


Builder reserves the right to substitute materials for equal or better quality. Prices, any lot premiums, features and any applicable incentives referred to are subject to change without notice. Lot sizes, square footages and room dimensions are approximate and are subject to change without notice. Please refer to Schedule 'B' and 'C' of the agreement of purchase and sale for full details. Renderings and furniture layouts are Artist's concept. Furniture not included. Courts of Canterbury. August 2020. E. & O.E.

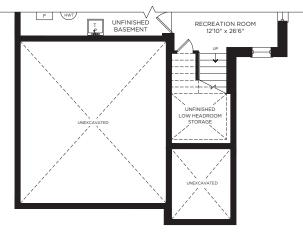




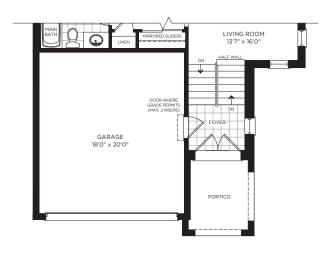




BASEMENT, ELEVATION A




BASEMENT, ELEVATION B



GROUND FLOOR, ELEVATION B





Includes 663 sq. ft. of finished basement area



Builder reserves the right to substitute materials for equal or better quality. Prices, any lot premiums, features and any applicable incentives referred to are subject to change without notice. Lot sizes, square footages and room dimensions are approximate and are subject to change without notice. Please refer to Schedule 'B' and 'C' of the agreement of purchase and sale for full details. Renderings and furniture layouts are Artist's concept.Furniture not included. Courts of Canterbury. August 2020. E. & O.E.